



Annual Epidemiological Report

August 2018

Streptococcus Pneumoniae (invasive) in Ireland, 2017

Key Facts

- In 2017, 415 confirmed cases of invasive pneumococcal diseases (IPD) were reported in Ireland, among which there were 42 (10%) IPD related deaths.
- The incidence rate was 8.7 per 100,000 population, a slight increase compared to 2016 (8.0 per 100,000 population).
- Age specific incidence rates (ASIR) were highest in those aged 85 years and over (77.0 per 100,000 population), followed by those aged 75-85 and 65-75 years (36.6 and 22.2 per 100,000 population respectively). In children <2 years of age, the ASIR was 15.8 per 100,000.
- In 2017, 85% (352/415) of the confirmed IPD notifications had an isolate submitted for serotyping.
- The most common serotypes in adults were 8, 12F, 19A, 3, 9N and 22F. In children <5 years of age, the predominant serotypes were 10A, 12F, 15A, 23B, 9N, 19A, followed by serotypes 15C and 17F.
- In 2017, compared to 2008, the greatest impact due to PCV has been seen in children
 5 years of age where the incidence due to PCV7 serotypes has declined by 100% (p<0. 001). The incidence of disease due to the additional six serotypes covered by the PCV13 declined by 80% (p<0. 001) in the same age group.
- A significant indirect impact was also observed in those aged 65 years and older with declines in incidence of serotypes from the PCV7 and the additional six PCV13 serotypes in 2017, compared with 2008 (90% and 40% respectively; p<0. 001).
- An increase in incidence due to NVTs was also seen in all age groups in 2017 compared with 2008.

Suggested citation: HSE Health Protection Surveillance Centre. *Streptococcus pneumoniae* (invasive) in Ireland, 2017. Dublin: HSE HPSC; 2018

Table of Contents

Background	3
Surveillance	3
Pneumococcal conjugate vaccine	4
Vaccine uptake	4
Pneumococcal polysaccharide vaccine	5
Methods	5
Case definition of IPD	5
Definition of vaccine failure	5
Epidemiology	5
IPD death notifications	8
Impact of pneumococcal conjugate vaccines (PCV)	9
PCV vaccine failures	12
Penicillin non-susceptible S. pneumoniae (PNSP)	13
Discussion	13
Public health implications	15
Technical notes	15
Activities key to the surveillance of IPD in Ireland	15
Laboratories: Submission of isolates for typing	16
Departments of Public Health: IPD surveillance	16
Further information available on HPSC website	16
Acknowledgements	17
Report prepared by:	17
References	18

Background

Invasive *Streptococcus pneumoniae* infection is a notifiable disease in Ireland; clinicians and laboratories are legally obliged to notify this infection. For the purposes of this report the term invasive pneumococcal disease (IPD) will be used to describe these infections. IPD includes meningitis, bloodstream infection (BSI) with and without pneumonia, and invasive disease of other sterile sites.

For this report notification data for IPD was extracted from Computerised Infectious Disease Reporting (CIDR) on 27th August 2018. These figures may differ slightly from those previously published due to ongoing updating of notification data on CIDR. For the 2012-2014 notifications, the 2012 HPSC case definition for IPD was used. For calculation of incidence rates we have used 2016 census data from the Central Statistics Office (CSO) for calculating rates for 2014, 2015, 2016 and 2017. This has resulted in differences from rates calculated in previous years' reports as CSO 2011 data were used in those reports.

Surveillance

A number of different initiatives are in place in Ireland for the surveillance of IPD. Data on IPD notifications are collated using CIDR. Enhanced surveillance (including outcome, risk factors, vaccination, serotype) of IPD notifications is undertaken by Departments of Public Health. A separate surveillance strand (EARS-Net project), involving the microbiology laboratories and HPSC, is used to monitor in detail the antimicrobial resistance profiles of invasive *S. pneumoniae* isolates from blood and/or cerebrospinal fluid (CS). EARS-Net laboratories can also collect additional information, including risk factors, admission and outcome for each patient notified with *S. pneumoniae* isolate. These data are collated by HPSC through the Enhanced Surveillance of Bloodstream Infection (ESBSI) system. In order to improve data quality, regular processes for cross-checking CIDR data with other data sources were established in 2012. To identify missing IPD notifications and/or missing information, CIDR data were linked to both the typing and ESBSI databases and additional information on either of these systems, which is missing or incomplete in CIDR, was collated.

Since April 2007, the Irish Pneumococcal Reference Laboratory (IPRL) has provided a typing service to Irish laboratories for all invasive *S. pneumoniae* isolates. This is a collaborative project involving the Royal College of Surgeons in Ireland/Beaumont Hospital, Temple Street Children's University Hospital and HPSC. In addition, since August 2012 HPSC has participated in a European Centre for Disease Prevention and Control (ECDC) project called SpIDnet and since 2015 HPSC has joined the ECDC project I-MOVE+. Both projects aim to strengthen or set up long term active population-based IPD surveillance in order to estimate the direct and indirect impact of the pneumococcal conjugate vaccines (PCV) in all age groups with particular focus on children less than five years of age and in adults aged 65 years and over. The I-MOVE+ study is now also studying the effectiveness of the pneumococcal polysaccharide vaccine which offers protection against 23 serotypes (PPV23) and is recommended for those at risk of IPD and those older than 65 years. For more information please see following links to I-MOVE+: http://www.i-moveplus.eu/wp3 and SpIDnet (Epiconcept): http://www.epiconcept.fr/

Pneumococcal conjugate vaccine

In September 2008, the 7-valent pneumococcal conjugate vaccine (PCV7) was introduced into the Irish infant immunisation schedule at 2, 6 and 12 months of age. A catch-up campaign was also implemented at that time, targeting children <2 years of age. In December 2010, the 13-valent PCV vaccine (PCV13) replaced PCV7 in the infant schedule. (1) In December 2016, due to the introduction of Men B vaccine into routine immunisation, the third dose of PCV 13 was shifted to 13 months of age for children born on or after 1st October 2016.

Vaccine uptake

National PCV vaccination coverage is monitored in children at 12 and 24 months of age. Following PCV introduction in 2008, uptake of the recommended number of doses among the first cohorts vaccinated was high, at 88% and 89% for children aged 12 months in 2009 and 2010, respectively. Higher uptake was reported for subsequent birth cohorts, with between 90-92% of children at 12 and 24 months of age reported as being age appropriately vaccinated since 2011. Uptake of three doses of PCV by 12 and 24 months of age for 2017 was 91% and 90%, respectively. (2)

Pneumococcal polysaccharide vaccine

One dose of pneumococcal polysaccharide vaccine (PPV23) is recommended for all those aged 65 years and older, and for those other age groups at increased risk of pneumococcal infection since 1996. (1)

Methods

Case definition of IPD

IPD case classification has changed over time. Between 2004 and 2011, the isolation or detection of *S. pneumoniae* from a normally sterile site was classified as a confirmed case; detection of *S. pneumoniae* antigen from a sterile site was classified as probable and detection from non-sterile site was classified as a possible case. In 2012, the previously used probable case definition became no longer applicable and any case in which *S. pneumoniae* antigen was detected from a normally sterile site was classified as confirmed and detection in urine was classified as possible. In July 2015, the case definition of *S. pneumoniae* was again amended; only those cases of IPD meeting the laboratory criteria were designated confirmed cases, and urinary antigen detection (possible cases) are no longer notifiable.(3)

Definition of vaccine failure

PCV vaccine failure was defined as a confirmed IPD case in a child caused by a PCV-serotype who has completed a PCV immunisation course appropriate for his/her age and disease onset is 14 days after last dose of PCV.

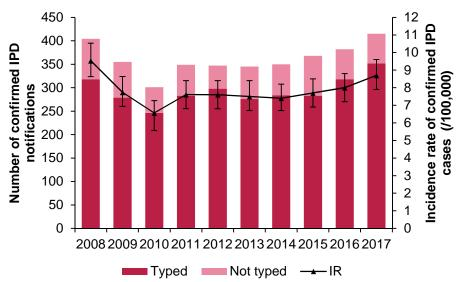
Epidemiology

Focusing on the confirmed IPD notifications, 415 cases were notified in 2017 (8.7/100,000; 95% CI 7.9 - 8.8/100,000), a slight increase of 9% (not significant) in the number of cases compared with 2016 (8.0/100,000; 95% CI 7.2 - 8.8/100,000; 381 cases) (Figure 1). In 2017, the incidence of confirmed IPD decreased by 10% compared with 2008 (9.5/100,000; 95% CI 8.6 – 10.5/100,000; 404 cases; p>0.05) (Figure 1).

In 2017, 85% (352/415) of the confirmed IPD notifications had an isolate submitted for serotyping, slightly more than the proportion of cases in 2016 (84%), 2015 (77%), 2014

(81%), and both 2008 and 2009, when 79% of notifications had an isolate typed. In 2012, 86% of all isolates were typed (Figure 1). In 2017, 51% of notifications (21/41) relating to children <5 years of age did not have an isolate submitted for serotyping. For seventeen of the 21 cases, IPD was confirmed by PCR only and no isolate was available. For the remaining four isolates (10%; 4/41) from a sterile site, no sample was available for typing.

Figure 1. Number of confirmed invasive pneumococcal disease (IPD) notifications by typing status and the incidence rate (IR) of confirmed IPD with 95% confidence intervals, in Ireland, 2008-2017



Data source: CIDR

During 2017, the incidence rates by HSE area ranged from 6.0 per 100,000 (HSE W) to 12.0 per 100,000 (HSE M) (Figure 2). However, the incidence rates in each of the eight HSE areas were not statistically different from the national one.

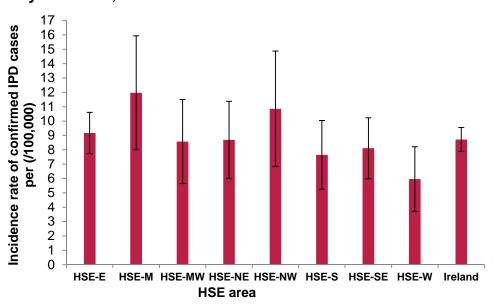


Figure 2. Crude incidence rate of confirmed invasive pneumococcal disease notifications by HSE area, 2017

Data source: CIDR

In 2017, a clinical diagnosis was reported for 388 of the 415 confirmed cases (94%), which included BSI with pneumonia (n=291), meningitis (n=25), and other BSI, for the remainder (n=72). This reflects the constant improvement in the completeness of data provided in comparison to previous years (in 2016, 2015 and 2014, clinical diagnosis was reported for 313 of the 381 (82%), 229 of the 368 (62%) and 168 of the 350 (48%) confirmed cases, respectively).

The same number of cases occurred in males (n=207, 50%) and in females; for one case gender was not specified. The median age of cases was 64 years (range 3 weeks to 96 years). Those aged 65 years and older accounted for half of the cases (50%, n=207). Within this age category the age specific incidence rate (ASIR) was highest in the oldest age groups; ≥85 years of age (77.0/100,000; n=52); 75-84 year age group (36.6/100,000; n=72); 65-74 year age group (22.2/100,000; n=83) (Figure 3). In children <2 years of age the ASIR was 15.8 cases per 100,000 population (n=20). A statistically significant decline (60%) in IPD incidence was seen in this age group when compared with 2008 (42/100,000; n=52; p<0.0001), highlighting the positive impact of the introduction of PCV7 and PCV13 in 2008 and 2010 respectively (Figure 3).

5-14 15-24 25-34 35-44 45-54 55-64 65-74 75-84 85+

Age groups (years)

■2008 ■2009 ■2010 ■2011 ■2012 ■2013 ■2014 ■2015 ■2016 ■2017

90 Age-specific incidence rate of confirmed 80 70 IPD cases (/100 000) 60 50 40 30 20 10

Figure 3. Age specific incidence rate of confirmed invasive pneumococcal disease notifications by age group, in Ireland, 2008-2017

Data source: CIDR

0

Medical risk factors for IPD were reported for 315 (76%) confirmed cases; 84 cases (20%) did not have an identified risk factor; for the remaining 16 cases this information was either unknown or not specified. The main medical risk factors reported included immunosuppressive condition or therapies (n=93; 30%), chronic lung disease (n=108; 34%), chronic heart disease (n=100; 32%), chronic liver disease (n=19; 6%) and renal diseases (n=20; 6%). It should also be noted that being aged 65 years and older is also a recognised IPD risk factor; 207 (50%) cases in 2017 were in this age group, of whom 185 (89%) also reported a medical risk factor.

IPD death notifications

The outcome field was completed in 97% (n=403/415) of the IPD notifications in 2017 versus 85% in 2016, 56% in 2015 and 39% in 2014. Among those whose outcome was reported, case fatality among IPD notifications overall was 12.3% (51/415); for 21 (41%) patients who died, the cause of death was reported as directly due to IPD, in nine patients it was not due to IPD, for six patients cause of death was pending or awaiting coroner's report and for the remaining 15, the cause of death was not specified or was unknown. Most of

these deaths (n=49) occurred in adults (age range 44-92 years) and two in a children under 2 years of age.

The increased completion in the reported outcome field since 2014 reflects improved enhanced data collection undertaken by the public health staff in the HSE areas as well as the input of a HPSC based research nurse who is funded by the EU projects (SpIDnet and IMOVE+).

Impact of pneumococcal conjugate vaccines (PCV)

Serotyping data from the IPRL were used to assess the impact of the PCV programme on the distribution and burden of *S. pneumoniae* serotypes associated with IPD. In 2017, of the 415 confirmed IPD notifications reported in CIDR, 352 (85%) had isolates sent for serotyping; 4% of IPD infections were due to PCV7 serotypes (4, 6B, 9V, 14, 18C, 19F and 23F); 18% were associated with the six additional serotypes included in PCV13 (1, 3, 5, 6A, 7F and 19A); the remaining 78% of infections were due to non-vaccine types (NVTs).

Since introducing PCV7 to the Irish childhood immunisation schedule towards the end of 2008, there has been a substantial reduction in the overall burden of IPD disease associated with serotypes included in the vaccines in use. Reductions in the incidence of IPD due to PCV7 serotypes have been seen in all age groups (Figure 4a). Overall, the incidence of IPD due to PCV7 serotypes has significantly declined in 2017 compared with 2008 (90% decline, p<0.001). The greatest impact has been seen in children <5 years of age where the incidence due to PCV7 serotypes has declined by 100% (p<0.001) (Figure 4a). In 2017 the incidence of disease due to the additional six serotypes covered by the PCV13 declined by 80% in children <5 years of age compared with 2008 (p<0.001) (Figure 4b). The significant decline was also observed in the 65 years and older age group with these additional six serotypes compared with 2008 (40%; p<0.001) (Figure 4b). An increase in incidence due to NVTs was also seen in 2017 compared with 2008. In those aged 2-4 years and 65 years and older there was an increase, while in those aged <2 years there was a decrease in incidence in 2017 compared with 2016. There has been little change in the incidence of NVTs among other age groups (Figure 4c).

Figure 4. Age specific incidence rate by age group of confirmed invasive pneumococcal disease cases due to (a) PCV7 serotypes, (b) the additional six serotypes covered by PCV13 and (c) non-vaccine types, in Ireland, 2008-2017.

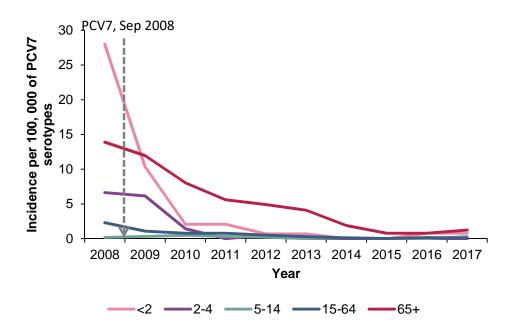


Figure 4a

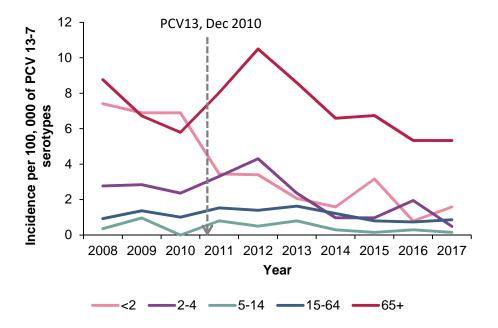


Figure 4b

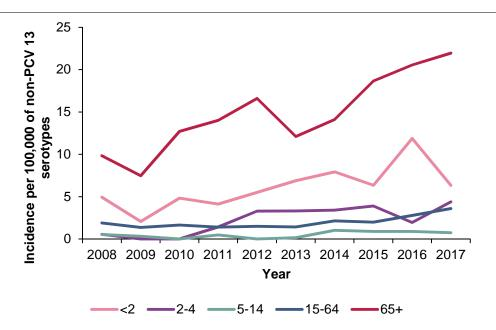


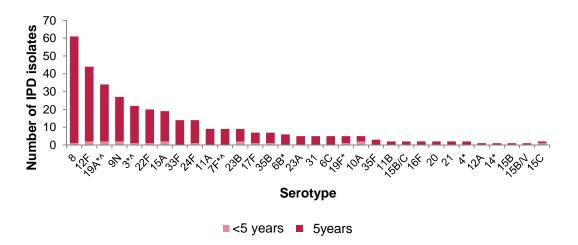
Figure 4c

Data source: Irish Pneumococcal Reference Laboratory

The predominant serotypes in circulation in 2017, were 8 and 12F (both NVT), 19A and 3 (both included in PCV13), followed by serotypes 9N and 22F (both NVT). In children <5 years of age, the predominant serotypes were 10A, 12F, 15A, 23B, 9N (all NVTs) and 19A (included in PCV13); followed by serotypes 15C and 17F (both NVT). All these serotypes accounted for 67% of the isolates serotyped in this age group (Figure 5).

For ongoing updates, see "Slides – Impact of PCV in Ireland" at http://www.hpsc.ie/A-Z/VaccinePreventable/PneumococcalDisease/PostersPresentations/

Figure 5. Serotype distribution of invasive *Streptococcus pneumoniae* isolates by age group (years) in Ireland, 2017



^{*} Denotes serotypes included in PCV7

Data source: Irish Pneumococcal Reference Laboratory

PCV vaccine failures

Based on data obtained through the IPD enhanced surveillance system, three PCV vaccine failures were reported in 2017, one due to serotype 19A, one due to serotype 3 (both included in PCV 13 only) and one due to 6B (included in PCV7 and PCV13). Since 2009, overall 16 vaccine failures were reported in Ireland (Table 1). Six of the 16 had a risk factor indicated.

Table 1. Number of vaccine failures by serotype in Ireland in 2009-2017

	Vaccine failures	Serotype
2009	0	-
2010	2	14, 19F
2011	0	-
2012	2	19A,19F
2013	3	19A
2014	2	19A
2015	2	19A
2016	2	19A, 7F
2017	3	19A, 6B, 3

Data source: CIDR

^{*^} Denotes additional six serotypes included in PCV13 (PCV13-7)

Penicillin non-susceptible S. pneumoniae (PNSP)

In 2017, the proportion of penicillin non-susceptible invasive *S. pneumoniae* (PNSP) was 15.7%, (1.2% and 14.5% with high and intermediate level resistance, respectively) while 13.1% of isolates were resistant to erythromycin (Data source: HPSC/EARS-Net Ireland). The proportion of PNSP decreased slightly compared to 2016 when 16.5% and 13.2% in 2016, had high and intermediate resistance, respectively. The overall trend for the past four years has been downward.

In 2017, the proportion of *S. pneumoniae* with resistance to erythromycin was similar compared to 2016, and the overall trend for the past three years has been downward.

The predominant PNSP serotypes in 2017 were 19A and 15A, whereas in 2008 serotypes 9V and 14 were the predominant serotypes associated with PNSP. For details on the antimicrobial resistance patterns of *S. pneumoniae*, please see the link on EARS-Net Report, Quarters 1-4 2017 http://www.hpsc.ie/a-

z/microbiologyantimicrobialresistance/europeanantimicrobialresistancesurveillancesysteme
arss/ears-netdataandreports/EARS-Net%20annualquarterly%20data%20summary%20sheet_website_2017Q1-4.pdf

Discussion

There was a slight increase (non-significant) in the incidence of confirmed cases of IPD in Ireland in 2017 compared with 2016. Since its introduction in 2008, PCV7 has had a significant impact in reducing the overall burden of the disease in the total population with a decline in IPD in all age groups due to serotypes covered by PCV7. This indicates both a direct and indirect/herd immunity effect which the vaccine confers on the population. The greatest impact has been in children <5 years of age where disease incidence due to PCV7 serotypes has fallen by 100%. The impact due to additional six serotypes covered by PCV13 vaccine was observed in children <2 years of age, amongst whom the reduction in the incidence of disease was 80%.

However, despite reductions in the IPD burden during childhood, the incidence of disease due to non-PCV7 serotypes has increased in other age groups. There has been a shift in the prevalent serotypes associated with invasive disease. Serotypes 8, 19A, 3 and 12F were the predominant serotypes identified in 2017.

Ireland's (HPSC's) participation in the EU funded projects, SpIDnet (since 2012) and I-MOVE+ (since 2015) is supporting efforts to strengthen IPD surveillance in Ireland. Through this project's additional support for the collection of enhanced surveillance data, this has been possible in a number of HSE regions. This has resulted in improved data collection for all cases (paediatric and adults). As a result, at national level it is evident that a greater proportion of IPD notifications now have data on clinical presentation, risk factors, outcome and vaccination history.

To accurately assess the impact of PCV on immunisation programmes and to monitor for vaccine failures in Ireland, it is crucial that samples from sterile sites are obtained for culture and susceptibility testing. Isolates obtained by culture are required for serotyping and antibiotic susceptibility. Furthermore it is crucial that laboratories continue to send all invasive *S. pneumoniae* isolates for typing to the IPRL with patient details to enable linkage with CIDR notification data at laboratory level. Although 85% of confirmed notifications had an isolate submitted for serotyping in 2017, 15% (n=63) did not, including four cases in children <5 years of age.

The dramatic impact of PCV on the epidemiology of IPD in Ireland is similar to that being seen in other European countries, most of which have introduced this vaccine into their national immunisation programmes in the past 15 years. The emergence of serotype replacement being seen in Ireland is also being seen elsewhere in Europe. (4) However, non-vaccine serotype emergence has not been reported from the USA (CDC publications relating to 2015 data), but has been reported in Canada (5,6). On-going monitoring of serotypes in the post-implementation vaccine era is an integral part of surveillance for all countries with PCV vaccination programmes.

Public health implications

Continued good quality IPD surveillance, including the monitoring of invasive *S. pneumoniae* serotypes, is crucial in order to identify any epidemiological changes in the disease, assess the impact of PCV13 on public health, and guide further vaccination strategies, as newer expanded valency vaccines become available and changes are made to PCV coverage, e.g. age or risk factor related. Due to the incomplete data, we do not know the real situation and this is a key metric in assessing the true impact of this disease and the effectiveness of interventions, including already available and new vaccines. A pneumococcal polysaccharide vaccine which offers protection against 23 serotypes (PPV23) is already recommended for elderly and risk groups.

Technical notes

Activities key to the surveillance of IPD in Ireland

Notifications: Clinicians and laboratories should notify all cases of IPD to the relevant Department of Public Health and data are inputted to the national Computerised Infectious Diseases reporting (CIDR) system for notifiable infectious diseases.

Typing: Laboratories should submit **all** invasive *S. pneumoniae* isolates to Temple Street Children's University Hospital for typing by address:

Irish Pneumococcal Reference Laboratory

which is housed with

Irish Meningitis & Sepsis Reference Laboratory,

Temple Street Children's University Hospital,

Temple Street, Dublin 1

Note: For each isolate sent to the IPRL, the patient's details are required on the form submitted in order that the results sent to the laboratory can be linked to the notification already made in CIDR.

Enhanced surveillance: Departments of Public Health perform enhanced surveillance on cases of IPD notifications and enter these data on CIDR.

Antimicrobial resistance: Laboratories should report data on antimicrobial resistance profiles of invasive *S. pneumoniae* isolates (from blood and CSF) to the European Antimicrobial Resistance Surveillance System Network (EARS-Net) at HPSC.

Laboratories: Submission of isolates for typing

For details regarding the submission of invasive *Streptococcus pneumoniae* isolates for typing, please contact:

Dr Mary Corcoran

Tel.: 01 878 4854

Email: mary.corcoran@cuh.ie

Link to sample request form:

https://www.cuh.ie/wp-content/uploads/2018/06/Request-Form-03-05-18.pdf

Address:

Irish Pneumococcal Reference Laboratory,
Irish Meningitis & Sepsis Reference Laboratory,
Temple Street Children's University Hospital,
Temple Street, Dublin 1

Departments of Public Health: IPD surveillance

IPD **enhanced surveillance form** is available at: http://www.hpsc.ie/a-

z/vaccinepreventable/pneumococcaldisease/surveillanceforms/

Protocol for the enhanced surveillance of IPD is available at: http://www.hpsc.ie/a-z/vaccinepreventable/pneumococcaldisease/informationforhealthprofessionals/

Further information available on HPSC website

For further details on the surveillance and epidemiology of IPD in Ireland, please see:

Biannual Reports on invasive Streptococcus pneumoniae infection available at:

http://www.hpsc.ie/A-

<u>Z/VaccinePreventable/PneumococcalDisease/Publications/QuarterlyReportsonInvasivePneumococcalDisease/</u>

Annual Reports on invasive Streptococcus pneumoniae infection available at:

https://www.hpsc.ie/a-

<u>z/vaccinepreventable/pneumococcaldisease/publications/annualreportsoninvasivepneumococcaldisease/</u>

Articles published in Epi-Insight available at: http://www.hpsc.ie/a-z/vaccinepreventable/pneumococcaldisease/publications/articles/

Posters and Presentations available at: http://www.hpsc.ie/a-z/vaccinepreventable/pneumococcaldisease/posterspresentations/

Quarterly and Annual EARSS Reports available at: http://www.hpsc.ie/a-z/microbiologyantimicrobialresistance/europeanantimicrobialresistancesurveillancesysteme arss/ears-netdataandreports/

Acknowledgements

Thanks are due to all the health care professionals involved in the surveillance of IPD in Ireland. In particular, we wish to thank all the laboratory scientists, consultant microbiologists, public health doctors/nurses/surveillance scientists, and others for forwarding pneumococcal isolates and for the work involved in the surveillance of pneumococcal disease in Ireland. We are also grateful for the assistance of staff in the Departments of Clinical Microbiology at the Royal College of Surgeons in Ireland and Temple Street Children's University Hospital, Dublin, Ireland. In addition, we would like to thank Epiconcept for the opportunity to participate in the European Networks such as SpIDnet and I-MOVE+, which allowed us to improve quality of surveillance data.

Report prepared by:

Jolita Mereckiene³, Meadhbh Hunt³, Breda O'Loughlin³, Mary Corcoran¹, Prof Hilary Humphreys², Robert Cunney^{1, 3}, Stephen Murchan³, Suzanne Cotter³

¹Irish Pneumococcal Reference Laboratory, Irish Meningitis & Sepsis Reference Laboratory, Temple Street Children's University Hospital, Temple Street, Dublin 1

²Education and Research Centre, Royal College of Surgeons in Ireland and Beaumont Hospital

³Health Protection Surveillance Centre (HPSC), Dublin.

References

- (1) National Immunisation Advisory Committee. Immunisation Guidelines for Ireland. http://www.hse.ie/eng/health/immunisation/hcpinfo/guidelines/immunisationguidelines. http://www.hse.ie/eng/health/immunisation/hcpinfo/guidelines/immunisationguidelines. http://www.hse.ie/eng/health/immunisation/hcpinfo/guidelines/immunisationguidelines. http://www.hse.ie/eng/health/immunisation/hcpinfo/guidelines/immunisationguidelines. http://www.hse.ie/eng/health/immunisation/hcpinfo/guidelines/immunisationguidelines.
- (2) Health Protection Surveillance Centre. Early Childhood Immunisation Uptake Statistics Q1 1999-Q4 2017 Summary. <a href="https://www.hpsc.ie/a-z/vaccinepreventable/vaccination/immunisationuptakestatistics/immunisationuptakestatisticsat12and24monthsofage/Summary%20Immunisation%20Uptake%20Statistics-%20National,%20CHO%20&%20LHO.pdf. 2017. Access date: 03-9-2018.
- (3) Health Protection Surveillance Centre. Case Definitions for Notifiable Diseases. [28-05-2018]. http://www.hpsc.ie/a-z/microbiologyantimicrobialresistance/europeanantimicrobialresistancesurveillancesystemearss/referenceandeducationalresourcematerial/spneumoniae/casedefinition/ 2018. Access date: 03-9-2018.
- (4) European Centre for Disease Prevention and Control. Invasive pneumococcal disease Annual Epidemiological Report 2016 [2016 data]. https://ecdc.europa.eu/sites/portal/files/documents/AER_for_2016-invasive-pneumococcal-disease_0.pdf Access date: 03-9-2018.
- (5) Government of canada. National Laboratory Surveillance of Invasive Streptococcal Disease in Canada Annual Summary 2014. https://www.canada.ca/en/public-health/services/immunization/vaccine-preventable-diseases/invasive-pneumococcal-disease/health-professionals.html. Access date: 03-9-2018.
- (6) Center for Disease Control and Prevention. Surveillance and Reporting. https://www.cdc.gov/pneumococcal/surveillance.html Access date: 03-9-2018.